These release notes pertain to the June 2008 monthly release of the CRSP US Stock and Indices databases.

This shipment of data utilizes the InstallShield® wizard. Because the data are compressed, data files are not accessible without first installing through the wizard. This applies to all CRSP data and software products. InstallShield® works for all three platforms: Windows, Linux, and Sun Solaris.

## **JUNE 2008 DATA EDITS**

PERMNO	COMPANY NAME	END DATE	BEGIN DATE	DESCRIPTION	
76636	TELEFONOS DE MEXICO S A DE C V			Added Class L designation throughout entire history.	
88544	MILLENNIUM CELL INC	6/14/2002	5/27/2008	Removed data from 20080527 through 20080530. Also updated delisting array to include a delicode of 552, next date of 20080613 and next price of \$0.030.	
89312	SERACARE LIFE SCIENCES INC NEW	3/15/2006	6/22/2008	Added zero name lines from 20060315 to 20080622 to reflect off-exchange activity.	
29103	COGO GROUP INC	5/15/2008	12/31/2399	Company name change from COMTECH GROUP INC to COGO GROUP INC and cusip from 2058212 to 19244810 beginning on 20080515.	
90214	NEW YORK MORTGAGE TRUST INC	9/11/2007	6/4/2008	Added zero namelines from 20070911 to 20080604 to reflect off-exchange activity.	
12503	NAVISTAR INTERNATIONAL CORP			Added zero name line for the period 20070214 through 20080629 to reflect off- exchange activity.	
92498	POWERSHARES E T F TRUST			Company name change to POWERSHARES E T F TRUST from POWERSHARES GLOBAL E T F TRUST throughout entire history	
84162	COMMUNITY BANKSHARES INC S C			Company name change to COMMUNITY BANKSHARES INC S C from COMMUNITY BANCSHARES INC S C throughout entire history	
25452	COMMUNICATIONS SYSTEMS INC	11/18/1981	1/26/2003	Company name change to COMMUNICATIONS SYSTEMS INC from COMMUNICATIONS SYSTEM INC for 19811118-20030126	
77669	FINISH LINE INC			Added Class A throughout entire history	
87835	BROADBAND HOLDRS TRUST	12/18/2000	3/13/2007	Added cash distributions on ex-dates 20001218, 20010607, 20030520, 20031128, 20040827, 20041215, 20050225, 20050303, 20050315, 20050527, 20050615, 20050829, 20050915, 20051128, 20051215 & 20060315. Also made edits to dividend amount for ex-dates 20060222, 20060613, 20061213 & 20080313.	

## **FILE VERSION SPECIFICS**

This table contains version specific information for the CRSP Stock Files with data ending December 2007. It contains the number of securities and information about the maximums of the event arrays.

FILE CODE	# OF SECURITIES	MAX NAMES	MAX DISTS	MAX SHARES	MAX DELISTS	MAX GROUPS	MAX NASDIN	FIRST PERMNO	LAST PERMNO
DAZ	27287	28	939	563	1	3	2015	10000	93324
MAZ	27782	39	939	563	1	4	2015	10000	93324



CALENDAR	DATE RANGE	DATE INDEX RANGE	
Daily trading calendar	19251231-20080630	1-21897	
Month-end trading calendar	19251231-20080630	1-991	
Year-end trading calendar	19251231-20091231	1-85	
Quarter-end trading calendar	19251231-20091231	1-337	
Weekly trading calendar	19260102-20080630	1-4305	

# **CRSPACCESS PRODUCT INFORMATION**

To simplify installation for our subscribers, data are bundled into product groups. Information relevant to each product group is listed.

PRODUCT NAME	DATABASE	MEDIA	SIZE	INDICES	PORTFOLIOS	COMPONENTS & DESCRIPTION
CRSP 1925 US Stock with Indices	FIZyyyymm	DVD	3.4 GB	All CRSP indices and portfolio asignments	All portfolios	DI - 1925 Daily US Stock & Indices MI - 1925 Monthly US Stock & Indices IF - CRSP Supplemental US Indices
CRSP 1925 US Stock	FAZyyyymm	DVD	3.0 GB	CRSP NYSE/ AMEX/ NASDAQ Value-weighted Market, CRSP NYSE/ AMEX/ NASDAQ Equal- weighted Market, S&P 500 Composite, NASDAQ Composite	NYSE/ AMEX/ NASDAQ Capitalization Deciles	DA - 1925 Daily US Stock MA - 1925 Monthly US Stock IN - CRSP Limited US Indices
CRSP 1962 US Stock	A6Zyyyymm	DVD	2.6 GB	CRSP NYSE/ AMEX/ NASDAQ Value-weighted Market, CRSP NYSE/ AMEX/ NASDAQ Equal- weighted Market, S&P 500 Composite, NASDAQ Composite	NYSE/ AMEX/ NASDAQ Capitalization Deciles	D6 - 1962 Daily US Stock M6 - 1962 Monthly US Stock IN - CRSP Limited US Indices
CRSP 1962 US Stock with Indices	AXZyyyymm	DVD	2.9 GB	See FIZ	All portfolios	DX - 1962 Daily US Stock & Indices MX - 1962 Monthly US Stock & Indices IF - CRSP Supplemental US Indices
CRSP 1925 US Indices	IFZyyyymm	CD	180 MB			IF - CRSP Supplemental US Indices
CRSP Legacy US Stock with Indices	AlZyyyymm	DVD	3.2 GB		All portfolios	DI - 1962 Daily US Stock & Indices MI - 1925 Monthly US Stock & Indices IN - Supplemental US Indices
CRSP Legacy US Stock	AFZyyyymm	DVD	2.6 GB	See FAZ	NYSE/ AMEX/ NASDAQ Capitalization Deciles	D6 - 1962 Daily US Stock MA - 1925 Monthly US Stock IN - CRSP Limited US Indices
CRSP Legacy Monthly Stock	MAZyyyymm	DVD	364 MB	See AFZ	See FAZ	MA - 1925 Monthly US Stock
Daily & Monthly Treasuries	BAZyyyymm	CD	981 MB			BD - Daily Treasuries BA - Monthly Treasuries
Daily Treasuries	BDZyyyymm	CD	902 MB			BD - Daily Treasuries
Monthly Treasuries	BMZyyyymm	CD	78.6 MB			BM - Monthly Treasuries
Mutual Fund Database	MFZyyyymm	DVD	3.21 GB			MF - Mutual Funds
CRSP/Ziman Daily & Monthly REIT	RAZyyyymm	CD	196 MB			RD - Daily REITs RM - Monthly REITs
CRSP/Ziman Monthly REIT	RMZyyyymm	CD	186 MB			RM - Monthly REITs

# DATA INSTALLATION

Instructions and screen shots for installation are written for Windows. Differences related to Linux and Sun or media are noted.

#### **WINDOWS:**

To install data, insert your DVD into the drive and from the Start Menu, select Run d:\setupwin32.exe. Click OK.

## SUN SOLARIS (DVD INSTALL):

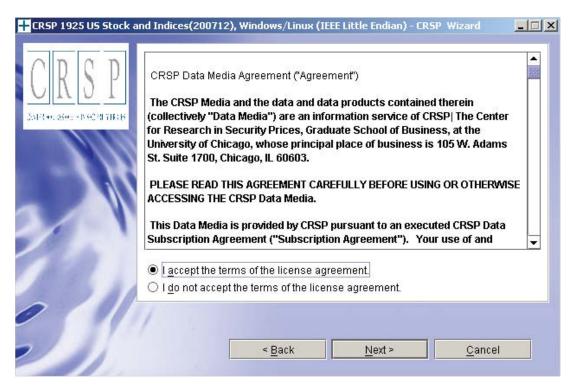
After inserting the DVD, a file manager will open with the file, setupsolaris.bin. Double click on this setup file to begin the installation process.

## LINUX(DVD INSTALL):

Upon insertion of the DVD, a file manager will open with the file, setuplinux.bin. Double click on this setup file to begin the installation process.

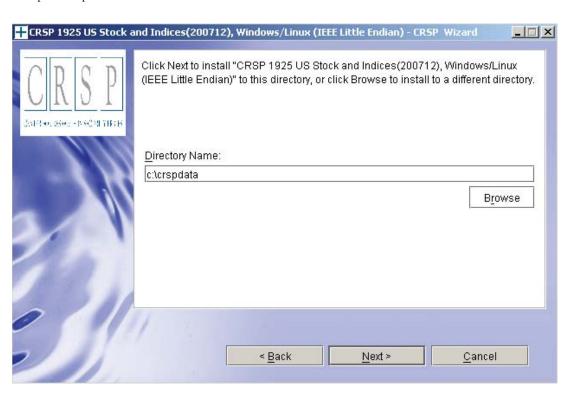


After clicking on **Next** on the Welcome screen, scroll through and read the CRSP Data and Utilities Agreement. Click to accept the terms of the license agreement. Click **Next**.



WINDOWS: The default directory for the data installation is c:\crspdata. You may accept or modify it. Click Next. Note: InstallShield does not verify available space. Please see the CRSPAccess Product Information chart on page 2 for space required for installation.

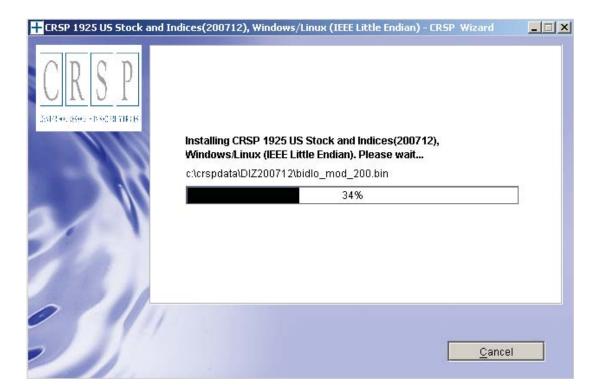
SUN SOLARIS & LINUX: The default directory for the data installation is /crspdata. You must have write permisson to the directory you specify, for example, /home/username/crspdata. Note: InstallShield does not verify available space. Please see the CRSPAccess Product Information chart on page 2 for space required for installation.



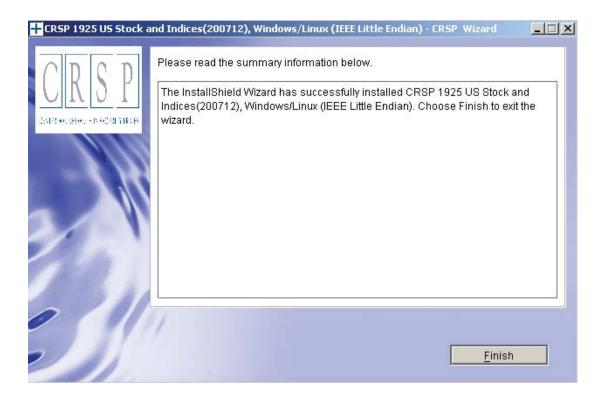
Summary information is displayed: Location, data components and the amount of space that is required for the data. Click on **Install** to proceed.



The screen will display the status of the installation.



A message indicating the success of the installation appears when the process is complete. Click Finish.



## **SUN SOLARIS & LINUX:**

After clicking Finish, a file named crsp.kshrc must be run to set the local environment variables. At the prompt, type:

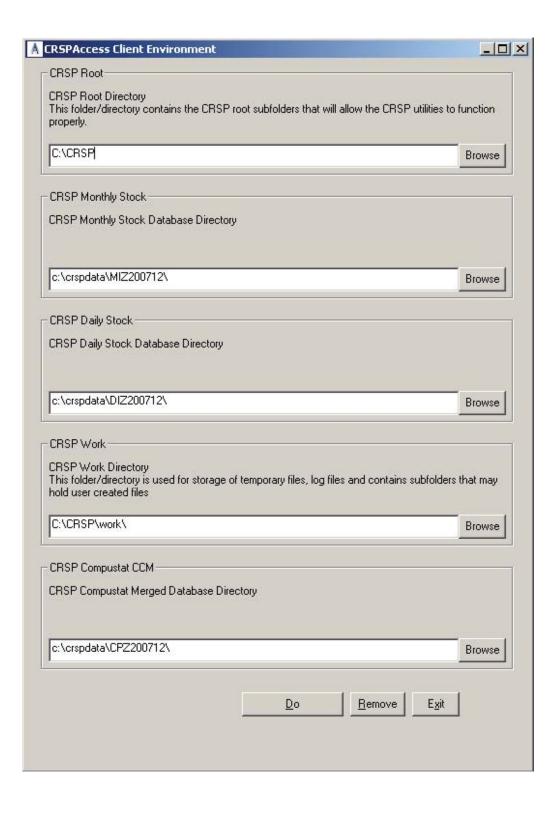
. ./crsp.kshrc <enter>

Note: If you are not using ksh, modifications will be necessary. Check with your Unix administrator.

#### **WINDOWS:**

Location of the software and data may be checked by opening CRSP Client Environment from the CRSPAccess menu. This new utility provides users a quick and simple way of both checking and switching environment variables if necessary. Where, in the past, users had to go through the Control Panel to manipulate the environment variables, this can now be done by quick editing of the Client Environment screen.

Note: For subscribers of the CRSP Compustat Merged database, an additional CCM database environment will be displayed for the location of the Compustat data.



#### **UNINSTALL**

For each data install, an uninstall is created on the CRSPAccess menu. Data uninstalls do not touch software environment variables. Likewise, software uninstalls do not touch data environment variables. Each uninstall is done separately. As with the install, the uninstall is wizard-driven. When uninstall is complete, users may be prompted with an option to either reboot the computer or wait until later. It is not necessary to reboot the computer after uninstalling. This reboot message may be disregarded.

## Uninstall & CRSP Client Environment

Each time a path is modified in client environment, the action is recorded. Upon running uninstall, a *Restore Environment Variable* prompt will appear:



This prompt appears for each variable for each modification. Answer each prompt and continue cycling through. <u>Yes</u> is the default, which will restore environment variables back to what they were prior to the install.