STOCK & INDEX RELEASE NOTES

These release notes pertain to the November 2011 Monthly release of the CRSP US Stock and Index databases.

NOVEMBER 2011 DATA EDITS

PERMNO	COMPANY NAME	BEGIN DATE	END DATE	DESCRIPTION
41188	ALLIED MOTION TECHNOLOGIES INC	20110815	20110815	Changed distribution code to 1232 from 1252 on ex-date 20110815
13003	AMERICAN REALTY CAPITAL PROP INC			Changed share code from 11 to 18 throughout entire history.
12594	DIREXION SHARES E T F TRUST			Changed PERMCO to 53101 from 53692 for entire history
12595	DIREXION SHARES E T F TRUST			Changed PERMCO to 53101 from 53692 for entire history
12596	DIREXION SHARES E T F TRUST			Changed PERMCO to 53101 from 53692 for entire history
12848	DIREXION SHARES E T F TRUST			Changed PERMCO to 53101 from 53692 for entire history
12849	DIREXION SHARES E T F TRUST			Changed PERMCO to 53101 from 53692 for entire history
12850	DIREXION SHARES E T F TRUST			Changed PERMCO to 53101 from 53692 for entire history
12851	DIREXION SHARES E T F TRUST			Changed PERMCO to 53101 from 53692 for entire history
92190	M F GLOBAL HOLDINGS LTD	20111028	20111028	Changed enddate from 20111031 to 20111028, and added delisting info.
81530	P M I GROUP INC	20111021	20111021	Removed halt record and changed enddate from 20111031 to 20111021.
4542	TELEFONICA BRASIL S A	20110321	20110321	Changed pay-date to 20110526 for first installment distribution of 1.7842 on ex-date 20110321
4542	TELEFONICA BRASIL S A	20110321	20111115	Changed ex-date to 20110321 from 20111115 for second installment distribution of 0.31292
11845	W P P PLC	20111012	20111012	Changed semi-annual distribution amount to 0.5924 and pay-date to 20111121 on ex-date 20111012.

FILE VERSION SPECIFICS

This table contains version specific information for the CRSP Stock Files with data ending November 2011. It contains the number of securities and information about the maximums of the event arrays.

FILE CODE	# OF SECURITIES	MAX NAMES	MAX DISTS	MAX SHARES	MAX DELISTS	MAX GROUPS	MAX NASDIN	FIRST PERMNO	LAST PERMNO
DAZ	29144	39	1391	1147	1	4	2319	10000	93436
MAZ	29115	39	1391	1147	1	4	2319	10000	93436

CALENDAR	DATE RANGE	DATE INDEX RANGE
Daily trading calendar	19251231-20111130	1-22760
Month-end trading calendar	19251231-20111130	1-1032
Year-end trading calendar	19251231-20121231	1-88
Quarter-end trading calendar	19251231-20121231	1-349
Weekly trading calendar	19260102-20111130	1-4483

CHICAGO BOOTH W | CRSP* | Center for Research in Security Prices

CRSPACCESS PRODUCT INFORMATION

To simplify installation for our subscribers, data are bundled into product groups. Information relevant to each product group is listed in the table below.

PRODUCT NAME	DATABASE	MEDIA	SIZE	INDEXES	PORTFOLIOS	COMPONENTS & DESCRIPTION
CRSP 1925 US Stock and Index Database	FIZyyyymm	DVD	3.7 GB	All CRSP indexes and portfolio asignments	All portfolios	DI - 1925 Daily US Stock & Index Database MI - 1925 Monthly US Stock & Index Database IF - CRSP Supplemental US Indexes
CRSP 1925 US Stock	FAZyyyymm	DVD	3.3 GB	CRSP NYSE/ AMEX/ NASDAQ Value-weighted Market, CRSP NYSE/ AMEX/ NASDAQ Equal- weighted Market, S&P 500 Composite, NASDAQ Composite	NYSE/ AMEX/ NASDAQ Capitalization Deciles	DA - 1925 Daily US Stock MA - 1925 Monthly US Stock IN - CRSP Limited US Indexes
CRSP 1962 US Stock	A6Zyyyymm	DVD	2.9 GB	CRSP NYSE/ AMEX/ NASDAQ Value-weighted Market, CRSP NYSE/ AMEX/ NASDAQ Equal- weighted Market, S&P 500 Composite, NASDAQ Composite	NYSE/ AMEX/ NASDAQ Capitalization Deciles	D6 - 1962 Daily US Stock M6 - 1962 Monthly US Stock IN - CRSP Limited US Indexes
CRSP 1962 US Stock and Index Database	AXZyyyymm	DVD	3.2 GB	See FIZ	All portfolios	DX - 1962 Daily US Stock & Index Database MX - 1962 Monthly US Stock & Index Database IF - CRSP Supplemental US Indexes
CRSP 1925 US Indexes	IFZyyyymm	DVD	115 MB			IF - CRSP Supplemental US Indexes
CRSP/Compustat Merged Database	CMZyyyymm	DVD	7.5 GB			CM - Compustat Data formatted in CRSPAccess Database
Daily & Monthly Treasuries in CRSPSift	TRZyyyymm	DVD	215 MB			TR - Database format for use with CRSPSift
Daily & Monthly Treasuries Files	TFZyyyymm	DVD	1.15 MB			TF - New expanded daily and monthly files in EXCEL, SAS, and ASCII formats
Daily & Monthly Legacy Treasuries Files	TLZyyymm	DVD	1.11 GB			TL - Legacy daily and monthly files in EXCEL, SAS, and ASCII formats
Mutual Fund Database	MFZyyyymm	DVD	6 GB			MF - Mutual Funds
CRSP/Ziman Daily & Monthly REIT	RAZyyyymm	DVD	213 MB			RD - Daily REITs RM - Monthly REITs
CRSP/Ziman Monthly REIT	RMZyyyymm	DVD	10 MB			RM - Monthly REITs

 \sim

STOCK & INDEX RELEASE NOTES NOVEMBER 2011 MONTHLY UPDATE

ω

DATA INSTALLATION

Instructions and screen shots for installation are written for Windows. Differences related to Linux and Sun or media are noted.

WINDOWS:

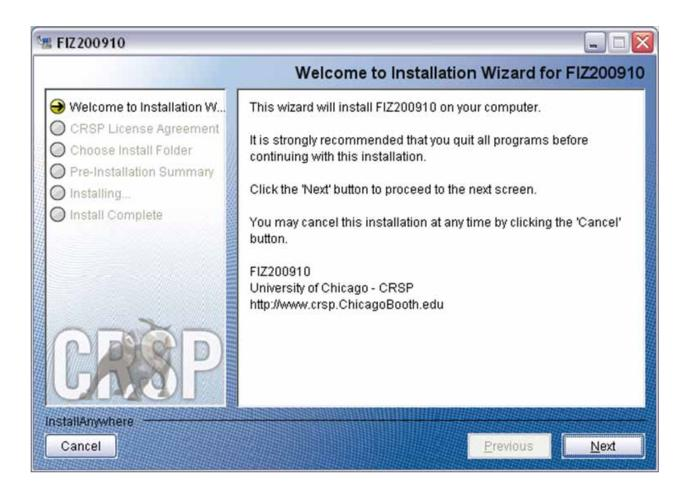
To install data, insert your DVD into the drive and from the Start Menu, select Run d:\setupwin32.exe. Click OK.

SUN SOLARIS (DVD INSTALL):

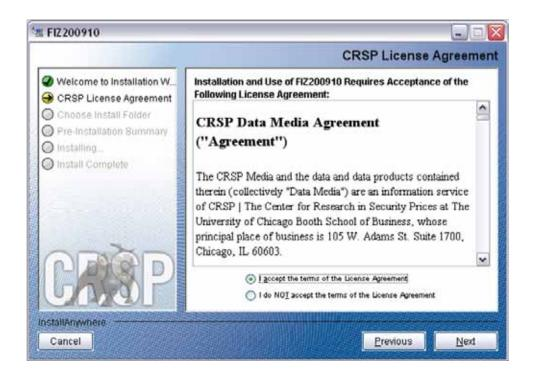
After inserting the DVD, a file manager will open with the file, setupsolaris.bin. Double click on this setup file to begin the installation process.

LINUX(DVD INSTALL):

Upon insertion of the DVD, a file manager will open with the file, setuplinux.bin. Double click on this setup file to begin the installation process.



After clicking on **Next** on the Welcome screen, scroll through and read the CRSP Data and Utilities Agreement. Click to accept the terms of the license agreement. Click **Next**.



WINDOWS: The default directory for the data installation is c:\crspdata. You may accept or modify it. Click Next.

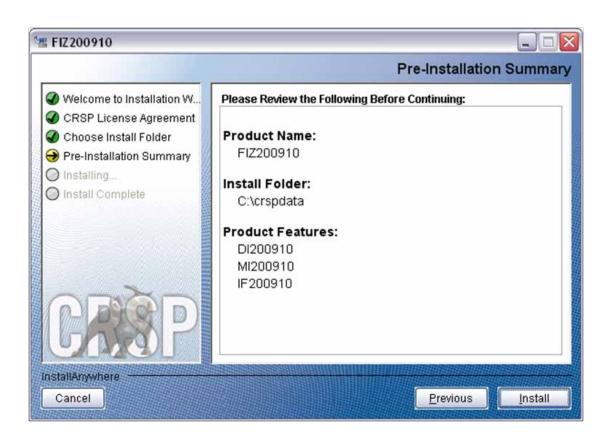
SUN SOLARIS & LINUX: The default directory for the data installation is /crspdata. You must have write permisson to the directory you specify, for example, /home/username/crspdata.

🗏 FIZ200910	
	Choose Install Folder
 Welcome to Installation W CRSP License Agreement Choose Install Folder Pre-Installation Summary Installing. 	Click Next to install "FIZ200910" to the following directory, or click CHOOSE to install to a different directory.
O Install Complete	Directory Name
CREP	C:\crspdata
IristallAnywhere Cancel	Previous Next

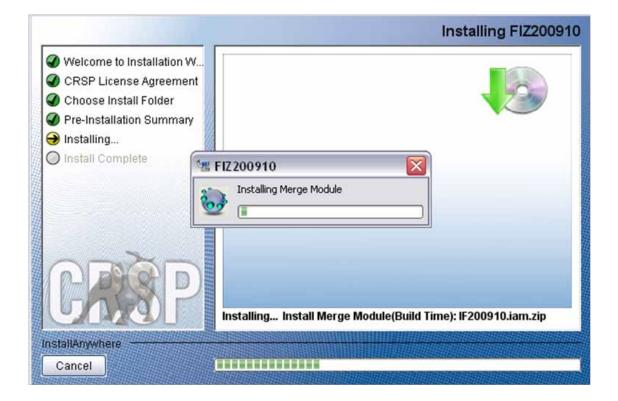
TE STOCK & INDEX RELEASE NOTES

4

Summary information is displayed: Location, data components and the amount of space that is required for the data. Click on **Install** to proceed.

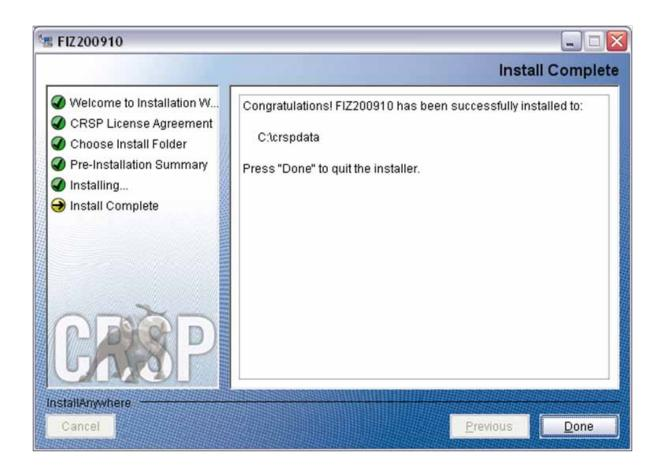


The screen will display the status of the installation.



СЛ

A message indicating the success of the installation appears when the process is complete. Click Done.



LINUX AND SUN SOLARIS ENVIRONMENT VARIABLES

Important Change for Sun Solaris & Linux Installations:

Following previous installs, the crsp.kshrc file was run upon completion to set both environment variables and software alias values. This new version of InstallAnywhere sets the environment variables directly on the system when the software is installed. The crsp.kshrc file must still be run to set the aliases.

A user may wish to revert back to a previous cut of data or a previous version of the software. In order to do so, CRSP provides shell scripts for users to run that will create a custom-named kshrc file that the user may run to set environment variables at the session level. This process also provides a way for a system administrator to create a script that can be put into the system login process so that the environment variables are seen by all users.

To use a shell script for generating an initialization script file, follow these steps:

1. cd to the root directory where program files have been loaded.

cd accbin

2. If you are running csh shell, enter

source crsp_setup.csh

If you are running ksh or bash shell, enter

./ crsp_setup.sh

 \neg

3. The script will prompt for data, root, and log directories. Follow the instructions on the prompts in terms of trailing slashes in directory names.

The script will create new scripts, mycrsp.cshrc in csh or mycrsp.kshrc in ksh.mycrsp is the default that may be changed.

Note: When creating a custom kshrc file, be aware that it will overwrite a like-named file if one exists rather than create a new version. The kshrc file will overwrite all environment variables, so must be completely filled in.

env | grep CRSP can be used to check the CRSP environment variables set.

WINDOWS:

Location of the software and data may be checked by opening CRSP Client Environment from the CRSPAccess menu. This new utility provides users a quick and simple way of both checking and switching environment variables if necessary. Where, in the past, users had to go through the Control Panel to manipulate the environment variables, this can now be done by quick editing of the Client Environment screen.

Note: For subscribers of the CRSP Compustat Merged database, additional CCM database environments will be displayed for the location of the Compustat data.

CRSP Root	
Uniter hoot	
CRSP Root Directory This folder/directory contains the CRSP root subfolders that will allow the CF	RSP utilities to function properly.
C\cnp314\	browse
CRSP Monthly Stock	
CRSP Monthly Stock Database Directory	
C:\cnpdsta\MI200910	browse
CRSP Daily Stock	
CRSP Daily Stock Database Directory	
C \cmpdata\Di200910	browse
C \cripdata\DI200910 CRSP Work	browse
CRSP Work. CRSP Work. Directory This folder/directory is used for storage of temporary files, log files and contr	
CRSP Work. CRSP Work. Directory This tolder/directory is used for storage of temporary files, log files and contr hold user created files	ins subfolders that may
CRSP Work CRSP Work Directory This folder/directory is used for storage of temporary files, log files and contr hold user created files [C:\cmp314\work\	ins subfolders that may
CRSP Work CRSP Work Directory This folder/directory is used for storage of temporary files, log files and contr hold user created files [C:\crsp314\work\ CRSP Computet CCM - CCM Format	ins subfolders that may
CRSP Work CRSP Work Derectory This folder/directory is used for storage of temporary files, log files and contr hold user created files C-\Crsp314\work\ CRSP Compusitat CCM - CCM Format CRSP Compusitat Merged CM Database Directory	ins subfolders that may browse
CRSP Work CRSP Work Directory This folder/directory is used for storage of temporary files, log files and contr fold user created files [C:\cmp314\work\] CRSP Computed CDM - CDM Format CRSP Computed Merged CM Database Directory [C:\cmpdata\CMZ200909\]	ins subfolders that may browse

UNINSTALL

To uninstall the data, go through Start > Control Panel > Add or Remove Programs. The data will appear in the Add or Remove Programs list as the volume label and cut date of the database. For example, the October cut of the 1925 US Stock and Index Database will be displayed as FIZ200910. Highlight your selection, click on the Change/Remove button and follow the prompts.