STOCK & INDEX RELEASE NOTES

These release notes pertain to the June 2013 Monthly release of the CRSP US Stock and Index databases.

HEADS UP! NEW DELIVERY METHOD, INSTALLS, AND DATA FORMATS ON THE HORIZON!

DELIVERY

CRSP is pleased offer data delivery via the "Cloud". By utilizing IPSwitch's MOVEit Cloud product (http://www.ipswitchft. com/Products/MOVEit/Cloud.aspx), you will be able to effortlessly download data products either on demand, or with scheduled processes.

We plan to have the Stock databases available in the next several months. We understand that transition can require time and coordination, so we will initially offer this delivery option on an 'opt-in' basis. Should you wish to download the data, please contact our billing department at billing@crsp.chicagobooth.edu and provide us with the name, email address and telephone number of the contact person authorized to receive notification of and access to downloads.

INSTALLS

CRSP is in the process of replacing our current InstallAnywhere process with a ZIP file process. This transition offers more flexibility and stability over the long term and allows CRSP to better support our data products into the future. This change will be transparent to end users and should be complete sometime in the early fall. We are testing these processes now and will provide instructions and specifications once all details are complete.

FILE FORMATS

A number of subscribers have requested flat-file versions of the CRSP databases that can be more easily consumed and built into automated processes. In response to these requests, CRSP is actively working on creating these flat-file versions, which once created, will also be available through the "MFT" delivery.

SHARES OUTSTANDING HISTORY – DATA IMPROVEMENT

When our research team at CRSP finds new sources that allow us to make corrections and quality improvements to our data, we make it a practice to incorporate these changes.

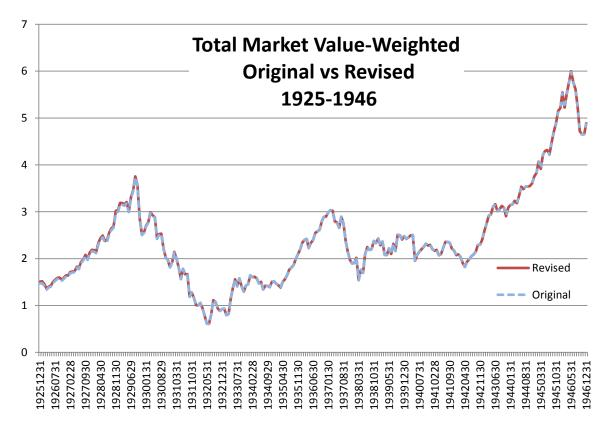
The June cut of the Stock and Index databases reflects a large number of shares outstanding edits in our deep history. The nature of these edits extends farther back the start dates of available shares information. A number of securities that did not have shares data prior to the late 1947 now reflect more accurate start dates.

Edits were applied to 2947 observations for 181 securities between December 31, 1925 and December 31, 1946.

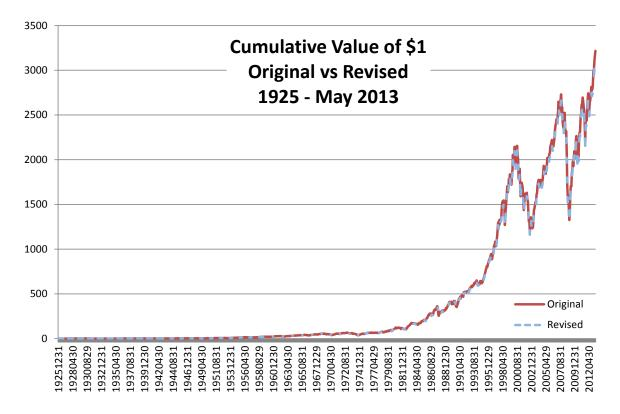
CHICAGO BOOTH W | CRSP[®] | Center for Research in Security Prices

INDEX IMPACT

These changes have no impact on CRSP equal-weighted indexes. CRSP value-weighted indexes reflect a very small impact in the early 1925 - 1946 period and from 1947 to present, levels overlay.



The cumulative value of \$1 over the life of the value-weighted series shows a 2% impact due to the changes made in the 1925-1946 range.



\sim STOCK & INDEX RELEASE NOTES

PERMNO	COMPANY NAME	BEGDT	ENDT	DESCRIPTION
13627	WHITEWAVE FOODS CO	5/24/2013	5/31/2013	Changed shares outstanding to 105098 from 70698 for 20130524-present
92985	FIRST TRUST EXCHANGE TRADED FD	7/1/2009	5/31/2013	Changed name to FIRST TRUST EXCHANGE TRADED FD from FIRST TRUST E T F for entire history.
12789	AMPIO PHARMACEUTICALS INC			Changed company name to AMPIO PHARMACEUTICALS INC from AMPIO PHARAMCEUTICALS INC throughout entire history
77182	PERRIGO CO			Changed company name to PERRIGO CO from PERRIGO COMPANY throughout entire history
12657	FIRST TRUST EXCHANGE TRADDED ALPHADEX FUND	3/21/2013	3/21/2013	Changed distribution code to 1232 from 1242 on ex-date 20130321
12659	FIRST TRUST EXCHANGE TRADDED ALPHADEX FUND	3/21/2013	3/21/2013	Changed distribution code to 1232 from 1242 on ex-date 20130321
85799	JINPAN INTERNATIONAL LTD	3/19/2013	3/19/2013	Changed distribution code to 1232 from 1242 on ex-date 20130319
78002	TRINITY BIOTECH PLC	6/7/2011	6/6/2012	Changed distribution code to 1252 from 1212 on ex-date 20110607 and to 1252 from 1232 on ex-date 20120606.
90640	W P C S INTERNATIONAL INC	5/28/2013	6/28/2013	Changed CUSIP to 92931L30 from 92931L20 for date range 20130528-present.
90227	LIBERTY GLOBAL INC			Changed NASDAQ company number to 60059035 from 60055683 throughout entire history.
89154	CREDIT SUISSE GROUP	5/1/2013	5/1/2013	Added stock dividend with distribution code of 5533 on ex-date 20130501
12014	CHINA BOTANIC PHARMACEUTICAL INC	1/30/2013	5/31/2013	Removed halt record from 20130131-20130531 and updated delisting array on 20130130
90228	LIBERTY GLOBAL PLC			Changed NASDAQ company number to 60059035 from 60055683 throughout entire history.
88518	MANDALAY DIGITAL GROUP INC	8/26/2013	6/11/2013	Added zero name lines for 20020826-20130611 to reflect off- exchange activity.

FILE VERSION SPECIFICS

This table contains version specific information for the CRSP Stock Files with data ending June 2013. It contains the number of securities and information about the maximums of the event arrays.

FILE CODE	# OF SECURITIES	MAX NAMES	MAX DISTS	MAX SHARES	MAX DELISTS	MAX GROUPS	MAX NASDIN	FIRST PERMNO	LAST PERMNO
DAZ	29792	39	1538	1534	1	4	2440	10000	93436
MAZ	29763	39	1538	1534	1	4	2440	10000	93436

CALENDAR	DATE RANGE	DATE INDEX RANGE
Daily trading calendar	19251231-20130628	1-23155
Month-end trading calendar	19251231-20130628	1-1051
Year-end trading calendar	19251231-20141231	1-90
Quarter-end trading calendar	19251231-20141231	1-357
Weekly trading calendar	19260102-20130628	1-4565

ω

CRSPACCESS PRODUCT INFORMATION

To simplify installation for our subscribers, data are bundled into product groups. Information relevant to each product group is listed in the table below.

PRODUCT NAME	DATABASE	MEDIA	SIZE	INDEXES	PORTFOLIOS	COMPONENTS & DESCRIPTION
CRSP 1925 US Stock and Index Database	FIZyyyymm	DVD	3.8 GB	All CRSP indexes and portfolio asignments	All portfolios	DI - 1925 Daily US Stock & Index Database MI - 1925 Monthly US Stock & Index Database IF - CRSP Supplemental US Indexes
CRSP 1925 US Stock	FAZyyyymm	DVD	3.4 GB	CRSP NYSE/ AMEX/ NASDAQ Value-weighted Market, CRSP NYSE/ AMEX/ NASDAQ Equal- weighted Market, S&P 500 Composite, NASDAQ Composite		DA - 1925 Daily US Stock MA - 1925 Monthly US Stock IN - CRSP Limited US Indexes
CRSP 1962 US Stock	A6Zyyyymm	DVD	3.0 GB	CRSP NYSE/ AMEX/ NASDAQ Value-weighted Market, CRSP NYSE/ AMEX/ NASDAQ Equal- weighted Market, S&P 500 Composite, NASDAQ Composite		D6 - 1962 Daily US Stock M6 - 1962 Monthly US Stock IN - CRSP Limited US Indexes
CRSP 1962 US Stock and Index Database	AXZyyyymm	DVD	3.3 GB	See FIZ	All portfolios	DX - 1962 Daily US Stock & Index Database MX - 1962 Monthly US Stock & Index Database IF - CRSP Supplemental US Indexes
CRSP 1925 US Indexes	IFZyyyymm	DVD	118 MB			IF - CRSP Supplemental US Indexes
CRSP/Compustat Merged Database	CMZyyyymm	DVD	8.28 GB			CM - Compustat Data formatted in CRSPAccess Database
Daily & Monthly Treasuries in CRSPSift	TRZyyyymm	DVD	251 MB			TR - Database format for use with CRSPSift
Daily & Monthly Treasuries Files	TFZyyyymm	DVD	1.3 GB			TF - New expanded daily and monthly files in EXCEL, SAS, and ASCII formats
Daily & Monthly Legacy Treasuries Files	TLZyyymm	DVD	1.19 GB			TL - Legacy daily and monthly files in EXCEL, SAS, and ASCII formats
Mutual Fund Database	MFZyyyymm	DVD	8.72 GB			MF - Mutual Funds
CRSP/Ziman Daily & Monthly REIT	RAZyyyymm	DVD	222 MB			RD - Daily REITs RM - Monthly REITs
CRSP/Ziman Monthly REIT	RMZyyyymm	DVD	10.4 MB			RM - Monthly REITs

STOCK & INDEX RELEASE NOTES JUNE 2013 MONTHLY UPDATE

СЛ

DATA INSTALLATION

Instructions and screen shots for installation are written for Windows. Differences related to Linux and Sun or media are noted.

WINDOWS:

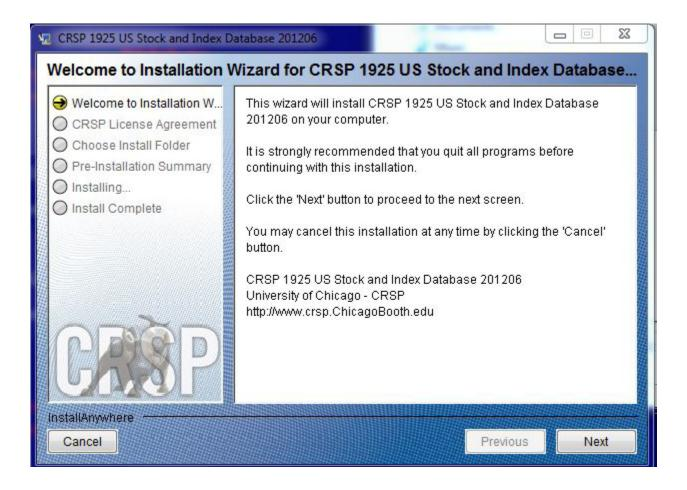
To install data, insert your DVD into the drive and from the Start Menu, select Run d:\setupwin32.exe. Click OK.

SUN SOLARIS (DVD INSTALL):

After inserting the DVD, a file manager will open with the file, setupsolaris.bin. Double click on this setup file to begin the installation process.

LINUX(DVD INSTALL):

Upon insertion of the DVD, a file manager will open with the file, setuplinux.bin. Double click on this setup file to begin the installation process.

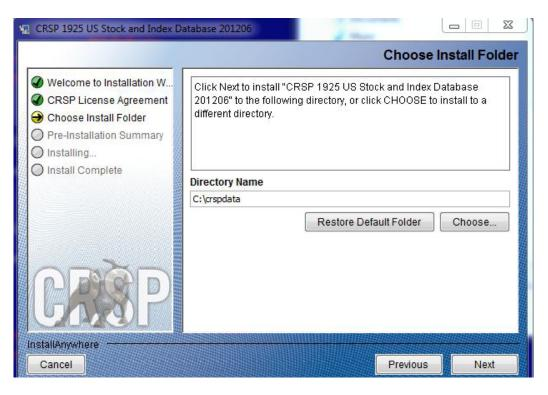


After clicking on **Next** on the Welcome screen, scroll through and read the CRSP Data and Utilities Agreement. Click to accept the terms of the license agreement. Click **Next**.



WINDOWS: The default directory for the data installation is c:\crspdata. You may accept or modify it. Click Next.

SUN SOLARIS & LINUX: The default directory for the data installation is /crspdata. You must have write permisson to the directory you specify, for example, /home/username/crspdata.



ATE STOCK & INDEX RELEASE NOTES

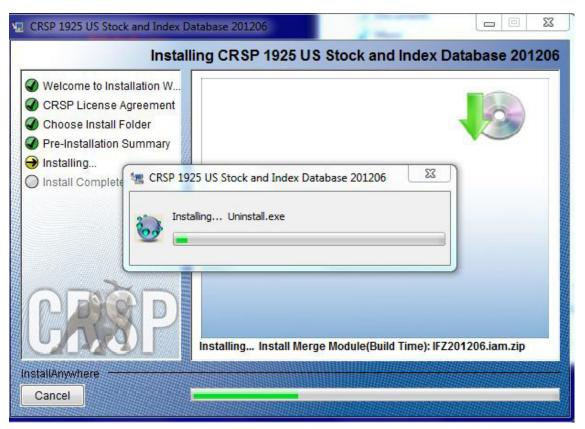
Q

 $\overline{}$

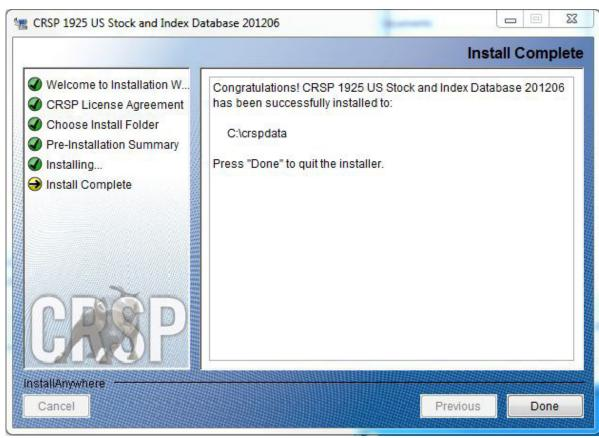
Summary information is displayed: Location, data components and the amount of space that is required for the data. Click on **Install** to proceed.



The screen will display the status of the installation.



A message indicating the success of the installation appears when the process is complete. Click **Done**.



LINUX AND SUN SOLARIS ENVIRONMENT VARIABLES

Important Change for Sun Solaris & Linux Installations:

Following previous installs, the crsp.kshrc file was run upon completion to set both environment variables and software alias values. This new version of InstallAnywhere sets the environment variables directly on the system when the software is installed. The crsp.kshrc file must still be run to set the aliases.

A user may wish to revert back to a previous cut of data or a previous version of the software. In order to do so, CRSP provides shell scripts for users to run that will create a custom-named kshrc file that the user may run to set environment variables at the session level. This process also provides a way for a system administrator to create a script that can be put into the system login process so that the environment variables are seen by all users.

To use a shell script for generating an initialization script file, follow these steps:

1. cd to the root directory where program files have been loaded.

cd accbin

2. If you are running csh shell, enter

source crsp setup.csh

If you are running ksh or bash shell, enter

./ crsp setup.sh

3. The script will prompt for data, root, and log directories. Follow the instructions on the prompts in terms of trailing slashes in directory names.

STOCK & INDEX RELEASE NOTES JUNE 2013 MONTHLY UPDATE

 ∞

Q

4. The script will create new scripts, mycrsp.cshrc in csh or mycrsp.kshrc in ksh.mycrsp is the default that may be changed.

Note: When creating a custom kshrc file, be aware that it will overwrite a like-named file if one exists rather than create a new version. The kshrc file will overwrite all environment variables, so must be completely filled in.

env | grep CRSP can be used to check the CRSP environment variables set.

WINDOWS:

Location of the software and data may be checked by opening CRSP Client Environment from the CRSPAccess menu. This new utility provides users a quick and simple way of both checking and switching environment variables if necessary. Where, in the past, users had to go through the Control Panel to manipulate the environment variables, this can now be done by quick editing of the Client Environment screen.

Note: For subscribers of the CRSP Compustat Merged database, additional CCM database environments will be displayed for the location of the Compustat data.

CRSP Client Environment	. 🗆	X			
CRSP Root CRSP Root Directory This folder/directory contains the CRSP root subfolders that will allow the CRSP utilities to function properly.		^			
C:\crsp314\ browse					
CRSP Monthly Stock					
CRSP Monthly Stock Database Directory					
C:\crspdata\MI200910 browse					
CRSP Daily Stock	_				
CRSP Daily Stock Database Directory					
C:\crspdata\D1200910 browse					
CRSP Work					
CRSP Work Directory This folder/directory is used for storage of temporary files, log files and contains subfolders that may hold user created files					
C:\crsp314\work\ browse					
CRSP Compustat CCM - CCM Format	_				
CRSP Compustat Merged CM Database Directory					
C:\crspdata\CMZ200909\ browse					
CRSP Compustat CCM - CST Format					
CRSP Compustat Merged CP Database Directory					
C:\crspdeta\CPZ200909\ browse					
Environment Level					
O System Level O User Level Do Remove Exit		~			

UNINSTALL

To uninstall the data, go through Start > Control Panel > Add or Remove Programs. The data will appear in the Add or Remove Programs list as the volume label and cut date of the database. For example, the October cut of the 1925 US Stock and Index Database will be displayed as FIZ200910. Highlight your selection, click on the Change/Remove button and follow the prompts.