# CRSP/ZIMAN REAL ESTATE DATA SERIES RELEASE NOTES

DECEMBER 2009 MONTHLY UPDATE

# FILE VERSION SPECIFICS

- The CRSP/Ziman Real Estate Data Series contains data through December 2009.
- The data series contains 516 securities of which 156 are currently trading.
- There is one CD included with this release that may be installed on three platforms: Windows, Linux and Sun.
  ASCII and SAS versions of the data series are available for all three platforms, and in addition, a Microsoft Access database is available for Windows.
- Installation is done with InstallShield®. Because files are compressed, in order to access them, they must first be installed on your computer.

# RESEARCH AND PROGRAMMING NOTES

- Prices and indices in this product begin in January of 1980. This is true even when the Ziman REIT Info table states that the REIT was in existence prior to 1980.
- The base year for the CRSP/Ziman Indices is 12/30/1994, at which point they are set to a value of 100. This differs from CRSP Market Indices which are set to 100 on 12/29/1972.
- Due to some inconsistent trading early in the time series, a few additional rules were implemented to improve the continuity of the portfolios used to calculate the indices. Please refer to Chapter 2 of the CRSP/Ziman Real Estate Data Series Guide for an explanation of universe and price selection criteria.

# 200912 REIT INDICES SUMMARY

#### CRSP ADDS, DELISTS AND CHANGES

PERMNO 93178 (PEBBLEBROOK HOTEL TR) added on 20091209

PERMNO 85896 (ANTHRACITE CAPITAL INC) delisted on 20091201

PERMNO 86365 (AMERICAN COMMUNITY PPTYS TR) delisted on 20091230

PERMNO 90077 (COHEN & CO INC) went from REIT status to common stock on 20091216

## **CRSP DATABASE CHANGES:**

PERMNO 55029 (MONMOUTH REAL ESTATE INVT CORP) had a shares outstanding change from 25382 to 25784 for the period 20090930-20091019

PERMNO 85472 (INVESTORS REAL ESTATE TRUST) had a shares change from 73453 to 73502 for the period 20091030-20091130.

PERMNO 82639 (IMPAC MORTGAGE HOLDINGS INC) had delisting price change from .04 to the next good trading day price of .05 and PTYPE from 10 to 4 on 20081128

PERMNO 82639 (IMPAC MORTGAGE HOLDINGS INC) had a delisting price change from .04 to the next good trading day price of 3.520 and PTYPE from 10 to 7 on 20081121

# SYSTEM REQUIREMENTS

- SAS version 8 or higher, Microsoft Access, or an analytical tool of your choice
- A CD-ROM drive
- Sufficient disk space to load and manipulate the data series.\*

DATA SERIES Format	MONTHLY Data Series	DAILY/MONTHLY Data series
ASCII	7.76 MB	164 MB
Microsoft Access	7.55 MB	141 MB
SAS V 9.1	9.11 MB	175 MB

<sup>\*</sup>Additional disk space will be needed for data manipulation.

# FILE NAME SPECIFICATIONS AND INSTALLATION

## **ASCII**

All files contain variable-width records, ending with line-feeds, with pipe-delimited "|" fields. There are no header records. See Table Definitions in Chapter 3 for field order in each file.

FILE NAME	DESCRIPTION
crsp_daily_data.txt*	daily REIT security data
crsp_header.txt	security REIT header data
crsp_monthly_data.txt	monthly REIT security data
crsp_names.txt	security name history of REITS
crsp_ziman_daily_index. txt*	daily index results
crsp_ziman_monthly_ index.txt	monthly index results
index_type_map.txt	definitions of REIT indexes and characteristics
price_type.txt	definitions of available price types
Property_type.txt	definitions of available REIT property types
reit_type.txt	definitions of available REIT categories
sub_property_type.txt	definitions of available REIT property subtypes
ziman_reit_info.txt	REIT information

<sup>\*</sup> present in daily/monthly product only

# **SAS**

Column names and labels are embedded in the data sets. The full descriptions for fields can be found in the table definitions section of Chapter 3.

FILE NAME	DESCRIPTION	
crsp_daily_data.sas7bdat*	daily REIT security data and index	
crsp_daily_data.sas7bndx*		
crsp_header.sas7bdat	security REIT header data and index	
crsp_header.sas7bndx		
crsp_monthly_data.sas7bdat	monthly REIT security data and index	
crsp_monthly_data.sas7bndx		
crsp_names.sas7bdat	security name history of REITS and index	
crsp_names.sas7bndx		
crsp_ziman_daily_index.sas7bdat*	daily index results and index	
crsp_ziman_daily_index.sas7bndx*		
crsp_ziman_monthly_index.sas7bdat	monthly index results and index	
crsp_ziman_monthly_index.sas7bndx		
index_type_map.sas7bdat	definitions of REIT indexes and characteristics	
price_type.sas7bdat	definitions of available price types	
Property_type.sas7bdat	definitions of available REIT property types	
reit_type.sas7bdat	definitions of available REIT	
	categories	
sub_property_type.sas7bdat	definitions of available REIT property subtypes	
ziman_reit_info.sas7bdat	REIT information and index	
ziman_reit_info.sas7bndx		

<sup>\*</sup> present in Daily/Monthly product only

#### **MSAccess**

A Microsoft Access database is provided named reit db.mdb containing all data tables. The database is in Access 2000 file format. The design view menu within Access can be used to view available fields, data types, and descriptions.

# DATA INSTALLATION

Instructions and screen shots for installation are written for Windows. Differences related to Linux and Sun are noted where applicable.

#### **WINDOWS:**

To install data, insert your CD into the drive and from the Start Menu, select Run d:\setupwin32.exe. Click **OK** to proceed.

#### LINUX:

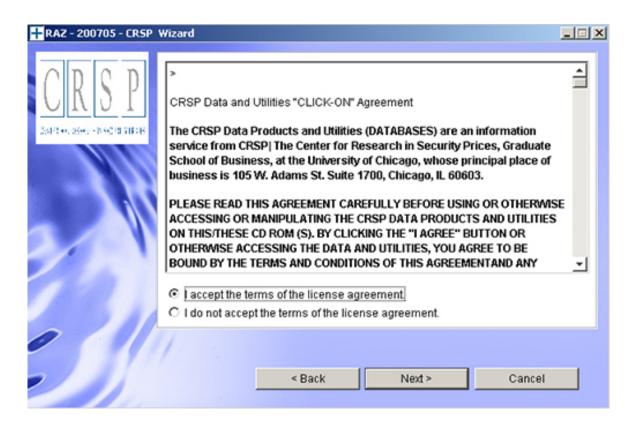
Upon insertion of the CD, a file manager will open with the file, SETUPLINUX.BIN. Double click on this setup file and run in a terminal to begin the installation process.

# SUN:

Upon insertion of the CD, a file manager will open with the file, SETUPSOLARIS.BIN. Double click on this file to begin the installation process.



After clicking on **Next** on the Welcome screen, scroll through and read the CRSP Data and Utilities Agreement. Click to accept the terms and select **Next**.

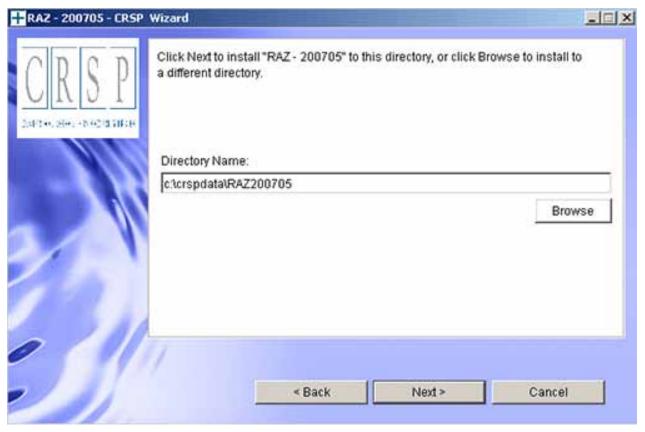


### **WINDOWS:**

The default directory for the data installation is c:\crspdata\RAZyyyymm for daily/monthly and c:\crspdata\RMZyyyymm for monthly only. You may accept or modify the location. Click Next.

#### LINUX AND SUN:

The default directory for the data instllation is / crspdata/RA(or M) Zyyyymm. You must create a root directory, for example, /home/username/crspdata/RA(or M) Zyyyymm.

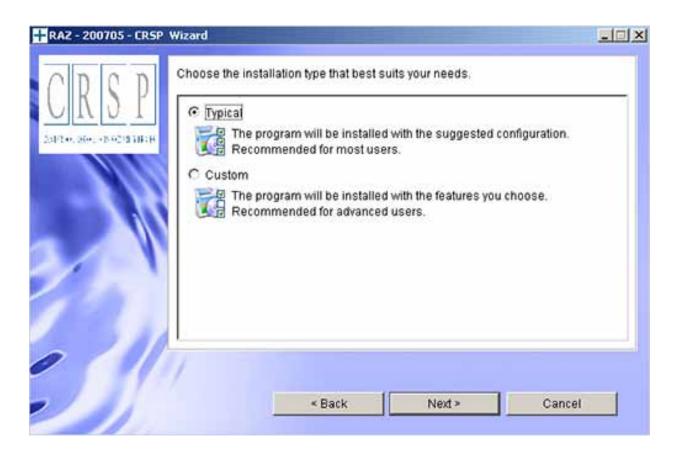


# **WINDOWS:**

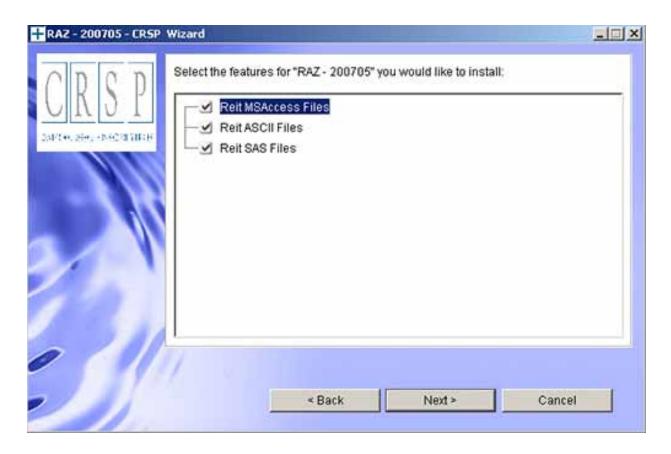
You have the choice of either a typical or custom installation. The typical installation will install *all* data formats (ASCII, Microsoft Access, and SAS).

# LINUX AND SUN:

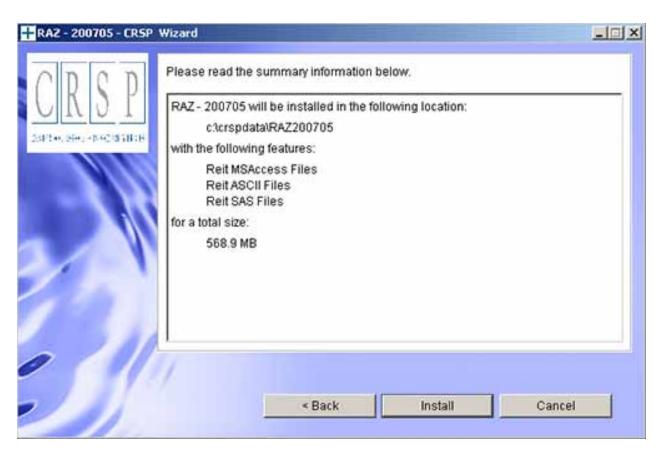
ASCII and SAS data files are available for installation on Linux and Sun.



Selecting the Custom option will allow you to pick and choose the file types that you wish to install to your computer. Once you have checked the files you wish to install, click **Next**.



Once files are selected for installation, a confirmation screen with summary information is displayed, including location, data components and the amount of space that is required for the data. You may select the **Back** button if changes are needed, or **Install** to proceed.



A message indicating the success of the installation appears when the process is complete. Click Finish.

